Precision TIG® 225

Processes

Stick, TIG

Product Number

K2535-1 208/230/1/60 Ready-Pak® K2535-2 208/230/1/60 Ready-Pak® with Cart

K2533-2 460/575/1/60 Machine Only See back for more specs

Input Power 208/230/1/60 460/575/1/60

Input Current @ Rated Output 42/39A

Rated Output

90A/23.4V/100% Duty Cycle

Output Range

5-230 Amps AC 5-230 Amps DC Max. OCV: 75V

Weight/Dimensions (H x W x D)

192 lbs. (87 kg) 20.7 x 14.5 x 25.6 in. (526 x 368 x 650 mm)

The Power to Perform![™]

Professional features, like the most auxiliary power and the widest output range in its class, make the Precision TIG® 225 a great value.

FEATURES

- **5-230 amps** is the widest welding range in its class.
- Patented Micro-Start™ II Technology delivers extremely stable low amperage starting, welding and cratering for AC and DC welding.
- FREE TIG Pulser Optimal heat input control results in reduced warping and burnthrough on thin materials and improved appearance.
- Excellent Stick Welder even with Fleetweld® 5P (E6010).
- ► AC Auto Balance® automatically sets the optimal cleaning vs. penetration levels for great looking aluminum welds.
- Standard NEMA 6-50 plug on 9 ft. (2.7 m) input power cord with receptacle. (208/230 volt models only).
- 115 volt auxiliary power receptacles with 20 amp service reliably powers water coolers or other tools (208/230V model only, all other models 6 amps).
- Standard torch parts storage compartment and cable hanger keeps you organized.
- Ready-Pak® models include a Pro-Torch® PTA-17 air-cooled 150 amp torch with 12.5 ft. (3.8 m) Ultra-Flex™ cable.
- Fan-As-Needed™ (F.A.N.) prevents overheating. F.A.N. reduces power consumption noise, motor wear and dust in the machine.
- CSA C/US certified.

APPLICATIONS

▶ Automotive/Motorsports



General Fabrication



Snown: K2535-2 Ready-Pak® With Cart Pkg.

WHAT'S INCLUDED

- Precision TIG® 225 (208/230/1/60)
- Torch Parts Storage Compartment
- Torch Hanger
- 10 ft. (3.0 m) Work Cable & Clamp
- Removable Lift Eye
- 9 ft. (2.7 m) Input Power Cord with NEMA 6-50P Plug
- NEMA 6-50R Receptacle
- TIG Procedure Guide
- ▶ GTAW (TIG) Handbook

INPUT

OUTPUT















- Large, well-spaced controls make it easy to view and set up with gloved hands.
 - 1) Power Switch
 - 2) AC Balance Control with Auto Balance® Setting
 - **Mode Switch**
 - Digital Amp Meter (Preset/Actual) 4)
 - Thermal Shutdown Light (Back Lit)
 - **Output Preset Control** 6)
 - **Post Flow Time** 7)
 - **Pulse Frequency Control and Pulse Rate Indicator Light**
 - 9) Polarity Switch
 - Twist-Mate™ Output Connector for TIG **Torch or Electrode Cable for Stick Welding**
 - 11) Attached Work Cable
 - Remote Receptacle



ARC PERFORMANCE

Micro-Start™ II Technology — More than just a starting aid.

Better control for starting, arc stability and crater fill.





Great Starting

Micro-Start™ II Technology minimizes high frequency and 'hot starts' to deliver soft arc starts without arc wandering for AC and DC welding.



Stable, Focused Arc

Micro-Start™ II Technology aids arc stability THROUGHOUT THE WELD CYCLE even at the lowest amperage!



Precise Crater Fill

Micro-Start™ II Technology controlled ramp down helps precisely fill the weld crater for quality results.

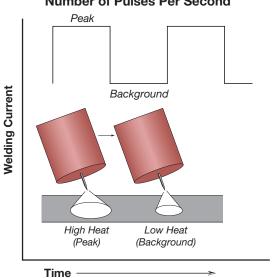




"Set It/See It" Pulse Control -Make attractive and consistent welds!

Pulse welding systems vary weld current between peak (high heat) and background current (low heat) levels. Adjusting the pulse frequency controls the level of heat input applied to the weld relative to the weld travel speed. For the Precision TIG® 225, pulse frequency can be varied from 0.1 to 20 pulses per second.


PULSE FREQUENCY: Number of Pulses Per Second



Results

Better control of heat input in the weld, resulting in:

- Reduced warping and burnthrough on thin materials.
- Smaller heat-affected zone.
- Smaller bead profile without compromising proper penetration.



Standard TIG Weld (at 60 amps)

Pulsed TIG Weld (at 60 amps)

Great For

- Thin materials Faster pulse settings help to narrow the bead profile and minimize the heat-affected zone and resulting warping or burnthrough.
- Consistent appearance Slower pulse settings aid in timing the application of filler metal to produce the consistent stacked bead appearance associated with high quality TIG welding.
- Maintaining a steady welding rhythm.

Easy Operation:

· Flashing indicator light lets you see the pulse rate before you strike an arc.

AC Auto Balance® Controls —

Automatically sets the optimal cleaning vs. penetration level for aluminum welding!

What Is It?

When aluminum welding, the positive (+) portion of the AC welding amperage cleans the oxides from the aluminum surface. The negative (-) portion delivers more heat input, increasing penetration level.

Patented AC Auto Balance® automatically sets the ratio of cleaning action (+) versus penetration (-) based on amperage.

Manual balance control provides the flexibility to customize the arc to your preference.



Easy Operation:

• Set it and forget it or override when you choose to customize the settings.













Maximum Cleaning Setting


Maximum Penetration Setting

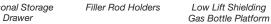
Auto-Balance Setting






Optional Understorage Cart adds these great features: (standard with K2535-2 Ready-Pak® With Cart Package)









Ready-Pak® Packages

Take the hassle out of ordering. Order a Ready-Pak® pre-assembled welding package.

Precision TIG® 225 Ready-Pak® Package

Includes:

- Precision TIG® 225 (208/230/1/60)
- Torch Parts Storage Compartment
- Torch Hanger
- 10 ft. (3.0 m) Work Cable & Clamp
- Removable Lift Eye
- 9 ft. (2.7 m) Input Power Cord with NEMA 6-50P Plug
- NEMA 6-50R Receptacle
- TIG Procedure Guide
- · GTAW (TIG) Handbook
- PTA-17 One-Piece TIG Torch
 - 12 ft. (3.6 m) Ultra-Flex™ Cable
 - Twist-Mate[™] Adapter
 - 3/32 in. (2.4 mm) 2% Thoriated Tungsten
 - Collet & Collet Body
 - 7/16 in. (11.1 mm) Alumina Nozzle
 - Long Back Cap
- Gas Regulator with Hose
- Foot Amptrol® (K870)

Order K2535-1

Precision TIG® 225 Ready-Pak® with Cart Package

Includes everything in Ready-Pak® Package, plus:

Understorage Cart

Order K2535-2





Build Your Own Package

Do you need to customize your own package to fit your performance needs or budget? Here's everything you need to pick and choose the accessories you want.



1	Optional Understorage Cart K2348-1	Select Remote Control Device K870 Foot Amptrol® K963-3 Hand Amptrol®	4	5	
Select Precision TIG® 225 Machine			Select TIG Torch Starter Pack		Select Water Cooler
K2533-2 460/575/1/60 K2534-1 380/400-415/1/50/60			Air-Cooled	K2266-1 TIG-Mate™ 17	N/A
		K814 Arc Start Switch	Water-Cooled	K2267-1 TIG-Mate [™] 20	K1813-1 Cool Arc® 40 115V 50/60Hz K2187-1 Cool Arc® 40 230V 50/60Hz



PRODUCT SPECIFICATIONS										
Product Name	Product Number	Input Power	Rated Output Current/Voltage/Duty Cycle	Input Current @ Rated Output	Output Range	H x W x D inches (mm)	Net Weight Ibs. (kg)			
Precision TIG® 225 Ready-Pak® Pkg.	K2535-1	208/230/1/60	90A/23.4V/100%	42/39A	5-230 Amps AC 5-230 Amps DC	20.7 x 14.5 x 25.6 (526 x 368 x 650)	212 (96)			
Precision TIG® 225 Ready-Pak® w/Cart Pkg.	K2535-2				Max. OCV: 75V	31.2 x 19.8 x 38 (794 x 503 x 966)	258 (117)			
Precision TIG® 225 Base Model	K2533-2 K2534-1	460/575/1/60 380/400-415/1/50/60		18/15A 21/20A		20.7 x 14.5 x 25.6 (526 x 368 x 650)	192 (87)			

RECOMMENDED ACCESSORIES TO EXPAND MACHINE CAPABILITIES



GENERAL OPTIONS

Understorage Cart

Adds easy shop mobility and provides shielding gas bottle platform, handy storage drawer and two filler rod holders. Order K2348-1



Medium Canvas Cover

Protect your machine when not in use. Made from attractive red canvas that is flame retardant, mildew resistant and water repellent. Fits any POWER MIG® (without spool gun attached) or Precision TIG® 225 machine with undercarriage.





STICK OPTIONS

Stick Electrode Holder & Cable Includes Twist-Mate™ connector. 12.5 ft (3.8 m) cable length Order K2374-1



TIG OPTIONS

TIG-Mate™ 17 Air-Cooled **TIG Torch Starter Pack**

Get everything you need for TIG welding in one complete easyto-order kit packaged in its own portable carrying case. Includes: PTA-17 Ultra-Flex™ 12.5 ft. (3.8 m) torch, parts kit, Harris flowmeter/regulator, 10 ft. (3.0 m) gas hose, Twist-Mate™ adapter, and work clamp and cable. Order K2266-1



TIG-Mate™ 20 Water-Cooled TIG Torch Starter Pack

Get everything you need for TIG welding in one complete easyto-order kit packaged in its own portable carrying case. Includes: PTW-20 12.5 ft. (3.8 m) torch, parts kit, Harris® flowmeter/ regulator, 10 ft. (3.0 m) gas hose, Twist-Mate™ adapter, work clamp and cable and 10 ft. (3.0 m) water

Order K2267-1



Parts Kit for PTA-17 TIG Torch

Parts kit provides collets, collet bodies, a back cap, alumina nozzles and tungstens in a variety of sizes, all packaged in an easy to carry reclosable sack. Order KP508



Parts Kit for PTW-18 and **PTA-26 Torches**

Parts kit provides collets, collet bodies, a back cap, alumina nozzles and tungstens in a variety of sizes, all packaged in an easy to carry reclosable box.

Order KP509



Ultra-Flex™ PTA-9F TIG Torch **Package**

Includes a PTA-9F flex head torch with a 12.5 ft. (3.8 m) 1 piece Ultra-Flex™ cable and K1622-1 Twist-Mate™ adapter. Also includes a 1/16 in. (1.6 mm) tungsten, gas lens collet body, collet and gas lens. Order K1781-9



Ultra-Flex™ PTA-26 Torch **Package**

Includes a PTA-26 torch with a 12.5 ft. (3.8 m) 1 piece Ultra-Flex™ cable and K1622-3 Twist-Mate $^{\text{TM}}$ adapter. Also includes a 1/8 in. (3.2 mm) tunasten, collet body. collet and gas nozzle. Order K1783-12



Magnum Pro-Torch™ TIG Torches A full line of air-cooled and water-

cooled torches and Twist-Mate™ adapters are available.

Request publication E12.150.



Foot Amptrol®

Provides 25 ft. (7.6 m) of remote output control for TIG welding. (6 pin plug connection). Order K870



Hand Amptrol®

Provides 25 ft. (7.6 m) of remote current control for TIG welding. (6 pin plug connection). Velcro straps secure torch.

Order K963-3 (One size fits all Pro-Torch™ TIG Torches.)



Arc Start Switch

Needed if an Amptrol® is not used when TIG welding. Comes with a 25 ft. (7.6 m) cable. Attaches to the TIG torch for convenient finger control. Order K814



Cool-Arc™ 40 Water Cooler

Energy efficient long life cooler for water-cooled welding applications Order K1813-1 for 115V. Order K2187-1 for 230V.

For best welding results with Lincoln Electric equipment, always use Lincoln Electric consumables. Visit www.lincolnelectric.com for more details.

CUSTOMER ASSISTANCE POLICY

The business of The Lincoln Electric Company is manufacturing and selling high quality welding equipment, consumables, and cutting equipment. Our challenge is to meet the needs of our customers and to exceed their expectations. On occasion, purchasers may ask Lincoln Electric for information or advice about their use of our products. Our employees respond to inquiries to the best of their ability based on information provided to them by the customers and the knowledge they may have concerning the application. Our employees, however, are not in a position to verify the information provided or to evaluate the engineering requirements for the particular weldment. Accordingly, Lincoln expect to such information or advice. Moreover, the provision of such information or advice does not create, expand, or after any warrantly on our products. Any express or implied warrantly that might arise from the information or advice, including any implied warranty of merchantability or any warranty of fitness for any customers' particular purpose is specifically disclaimed.

Lincoln Electric is a responsive manufacturer, but the selection and use of specific products sold by Lincoln Electric is solely within the control of, and remains the sole responsibility of the customer. Many variables beyond the control of Lincoln Electric affect the results obtained in applying these types of fabrication methods and service requirements

